

University of Idaho



IIII KHCIENTS UNIVERSITY OF IDAIFO

EFECTED 1930

BUILDING DEDICATION PLAQUES DATE STONES

(数1) (A) (A) (A) (A)

TABLE OF CONTENTS BUILDING DEDICATION PLAQUES


Building DEDICATION PLAQUES	Date on Plague
Building Administration Building 1	Date on Plaque
Administration Building 1	
Administration Building 2	
Memorial Gymnasium	
Carol Ryrie Brink Hall	
Carol Ryrie Brink Hall 2	
Food Research Center	
Agricultural Science (original building)	
Janssen Engineering	
Administration Office Building	
Lionel Hampton Music Building	
Niccolls Home Economics	
Library	
College of Mines	
Student Union Building	. 1961
Wallace Residence Center	
Renfrew Hall	
University Classroom Center	. 1964
Art & Architecture North (w/ naming plaque)	. 1965 & 1966
College of Education	. 1967
Physical Education Building	
Swimming Center	. 1969
College of Natural Resources	. 1970
College of Law	
Hartung Theatre	
Agricultural Science (NW addition)	
William H. Kibbie – ASUI Activity Center	
Renfrew Hall (rename plaque)	
Library (remodel)	
Gibb Hall (Life Sciences North)	November 1993
J.W. Martin Laboratory	
Idaho Commons	
Facilities Services Complex	
Agricultural Biotechnology Laboratory	
Living Learning Center	
Student Recreation Center	
Jacklin Science & Technology Building	•
College of Business & Economics	
Vandal Athletic Center	
Teaching and Learning Center	•
Stadium Drive Extension	
Haddock Performing Arts Hall	
Paradise Creek Ecosystem Restoration	
ASUI Kibbie Activity Center Enhancements	August 2011
Hello Steps Restoration	December 2011
ASUI Kibbie Activity Center Improvements	
Dan O'Brien Track & Field Restoration	•
Agricultural Sciences Room 106	
North Entrance Gateways	
Deakin Avenue Pedestrian Improvements	
Bruce M. Pitman Center	
Sixth Street Pedestrian Improvements	•
College of Education	September 2016

BUILIDNG DATE STONES

Building	Date(s) on Stone
Life Sciences South	. 1889 & 1924
Memorial Gym	
Hartung Theatre	. 1972
Idaho Commons	. 2000 A.D.
Facilities Services Complex	. 2000 A.D.
Agricultural Biotechnology Laboratory	. 2001 AD
Student Recreation Center	. 2001 AD
College of Business & Economics	. 2002 A.D.
Living Learning Community	. 2004
Stadium Drive Extension	. 2010
South Campus Chilled Water Plant	. 2010 A.D
Kibbie Dome	. 2011

APPENDIX





UNIVERSITY OF IDAHO

GLENCY ST CLAIR

GLANG MARK

TWIN TALK

JOHN W. CONDIE

BOKK

MRS. A. A. STEEL

TELECOMORIA

TELECOMORIA

TO THE STEEL

TO THE ST

JEROME J.DAY

VILLACE

J.F.JENNY

COTTONNOOD

M·G·HEALE

PRESIDENT


UNIVERSITY OF IDAHO

EDECTED 10.76

BUILDING DEDICATION PLAQUES

唐 1 / Dan / / (DI)


ADMINISTRATION BUILDING



Located outside adjacent to the east entrance.

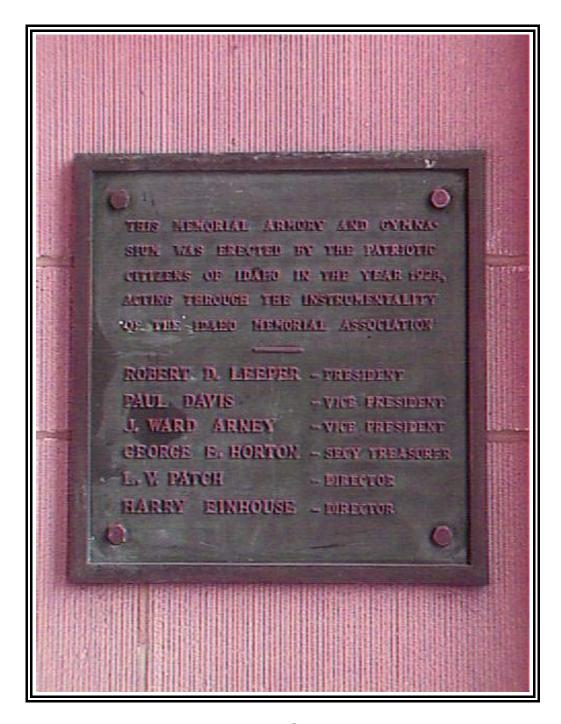
Size: 46" W x 19 1/2" H

ADMINISTRATION BUILDING



Located outside adjacent to the east entrance.

Size: 46" W x 19 1/2" H



MEMORIAL GYMNASIUM

Located outside adjacent to the north entrance.

Size: 18" W x 18" H


CAROL RYRIE BRINK HALL



Located just outside the doors at the southeast entrance.

Size: 14" W x 26" H

CAROL RYRIE BRINK HALL




Located just outside the doors at the southeast entrance. Size: 14" W x 26" H

FOOD RESEARCH CENTER



Located outside next to the main entrance.

Size: 221/2" W x 13" H



AGRICULTURAL SCIENCE - ORIGINAL BUILDING

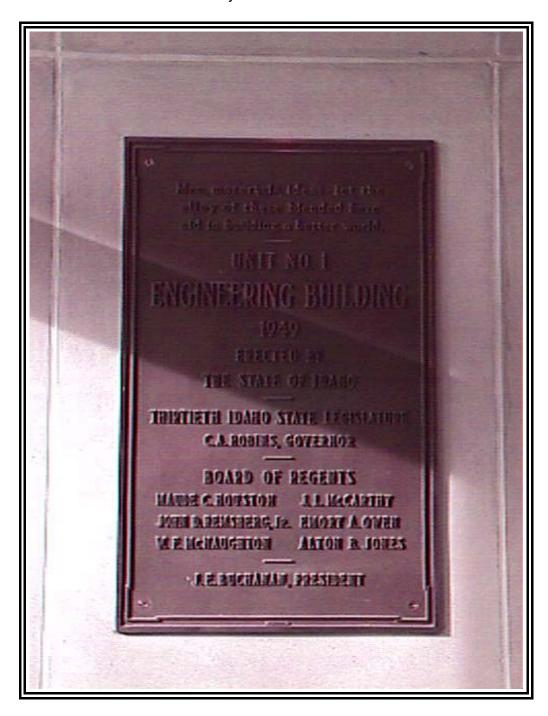
Located outside next to the east entrance.

Size: 20" W x 30" H

h:\images\ded-plaq\ded-plaq.018

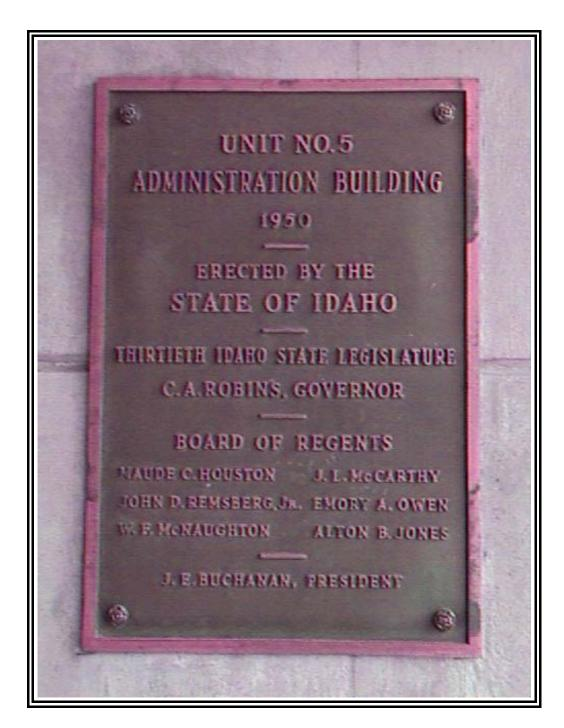
JANSSEN ENGINEERING

Located inside the west entry vestibule.



Size: 20" W x 30" H

h:\images\ded-plaq\ded-plaq.016



ADMINISTRATION OFFICE

Located outside next to the main entrance.

Size: 14" W x 20" H

 $h:\label{lem:lem:h} h:\label{lem:h} h:\label$

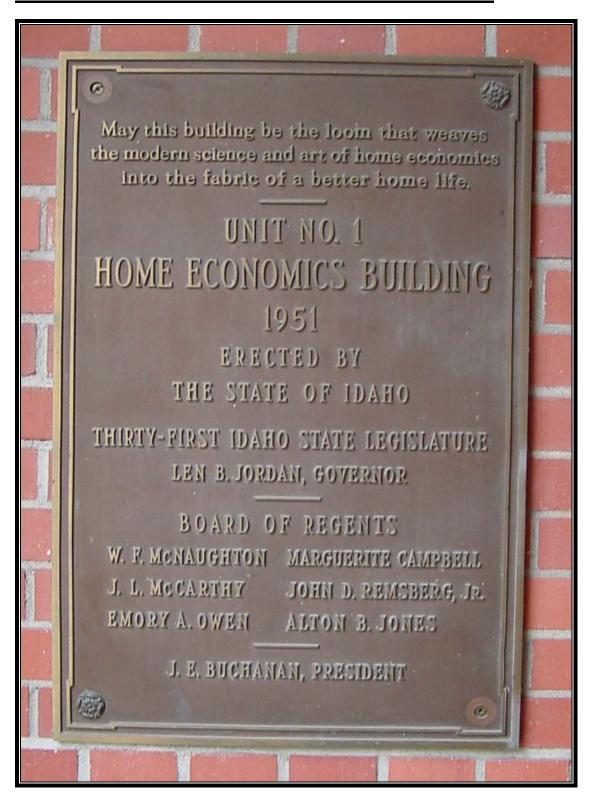
HAMPTON MUSIC BUILDING



Located outside adjacent to the northwest entrance.

Size: 20" W x 30" H

NICCOLLS HOME ECONOMICS BUILDING



Located outside adjacent to the northwest entrance.

Size: 20" W x 30" H

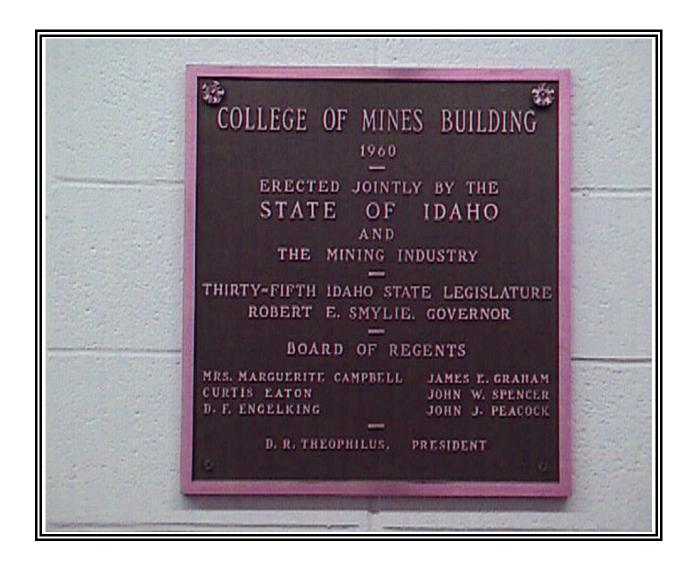
LIBRARY - 1955 Dedication



Located inside the entry vestibule between the doors.

Size: 14" W x 20" H

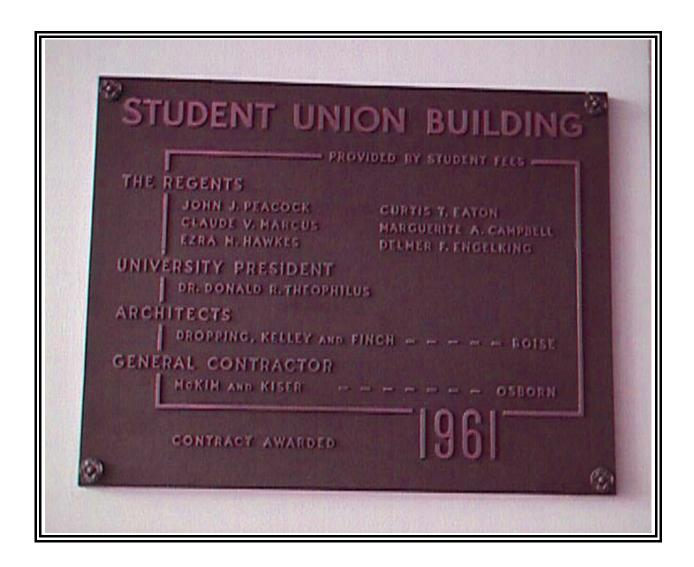
COLLEGE OF MINES



Located inside in corridor adjacent to northwest entrance.

Size: 18 3/4" W x 20" H


STUDENT UNION BUILDING



Located inside lobby at southeast entrance.

Size: 24" W x 18" H


WALLACE RESIDENCE CENTER



Located on the second level at the east landing of the main stair.

Size: 24" W x 20" H


RENFREW HALL



Located in the corridor adjacent to the main entrance.

Size: 24" W x 18" H


UNIVERSITY CLASSROOM CENTER



Original location: on exterior pillar, southeast corner of UCC.

Size: 30" W x 18" H

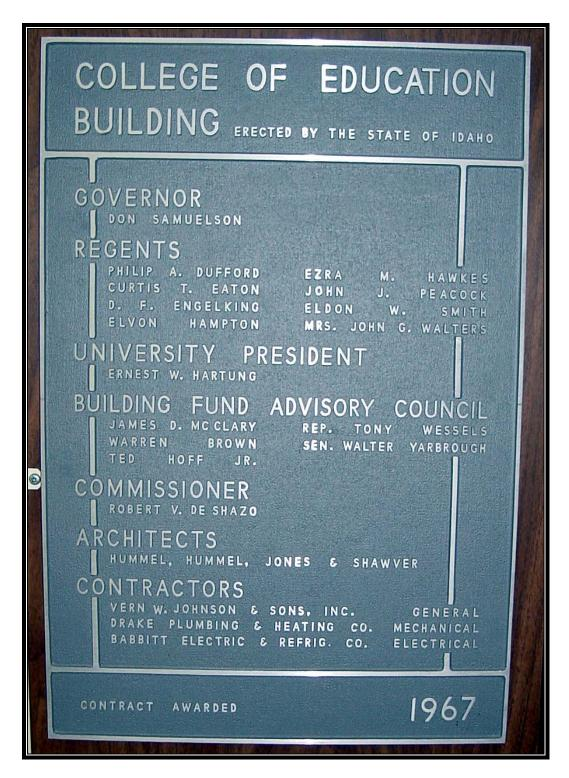
ART & ARCHITECTURE NORTH



Located inside at the east entry of A&A shop building.

Size: 21" W x 24" H

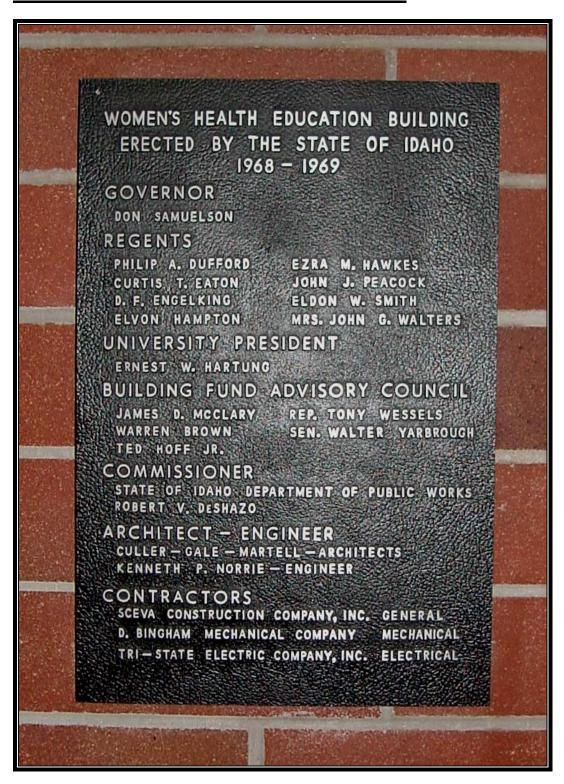
COLLEGE OF EDUCATION



Located inside the lobby near the east entrance.

Size: 14" W x 21" H

PHYSICAL EDUCATION BUILDING



Located inside the east entry lobby.

Size: 12" W x 18" H

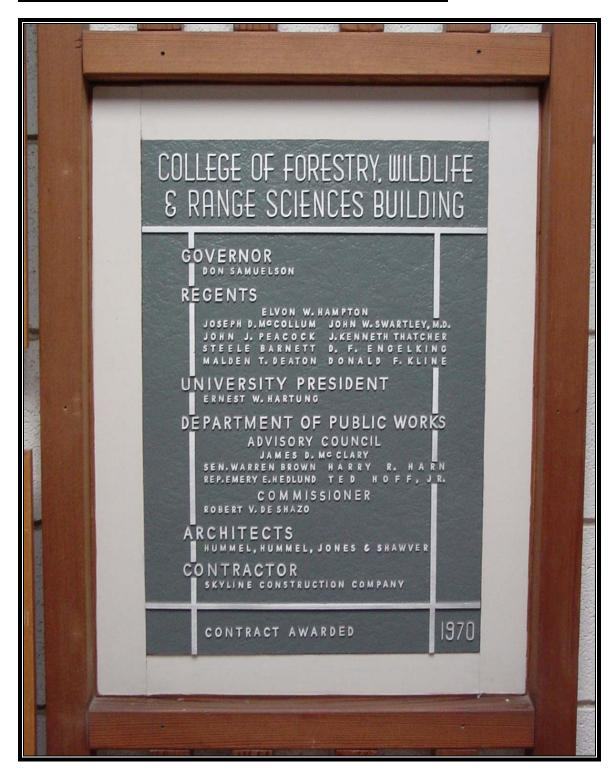
SWIMMING CENTER



Located inside the east entry lobby.

Size: 20" W x 12" H

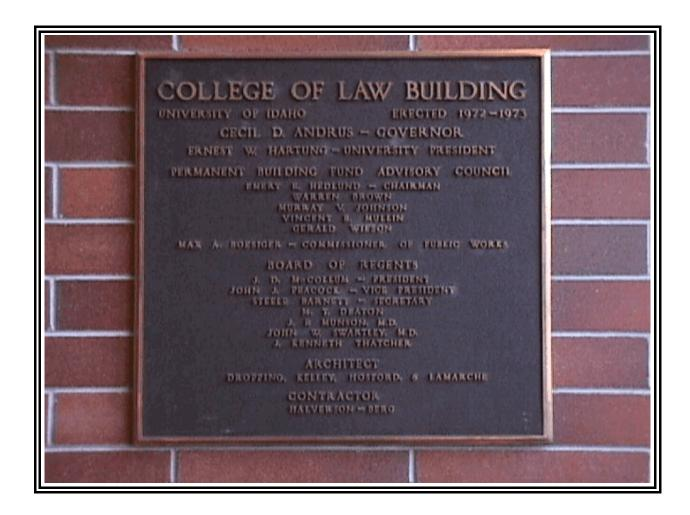
COLLEGE OF NATURAL RESOURCES



Located inside the west lobby on the wall opposite the main entrance.

Size: 14" W x 21" H

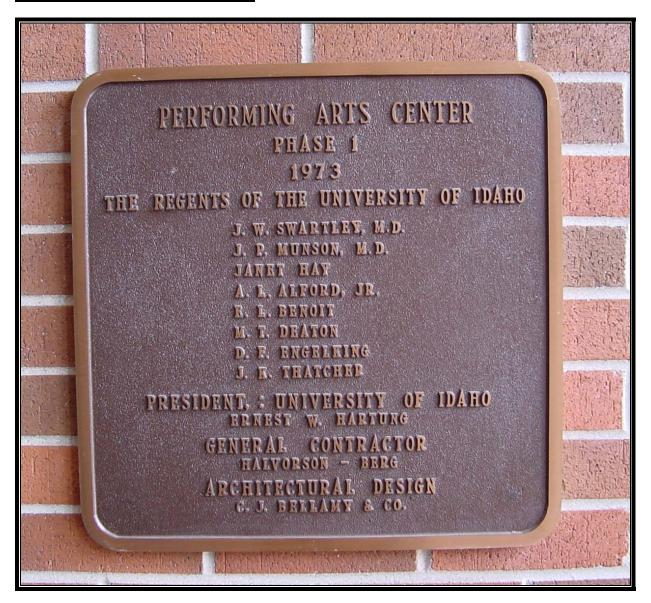
COLLEGE of LAW



Located inside the main lobby near the entrance.

Size: 28" W x 28" H

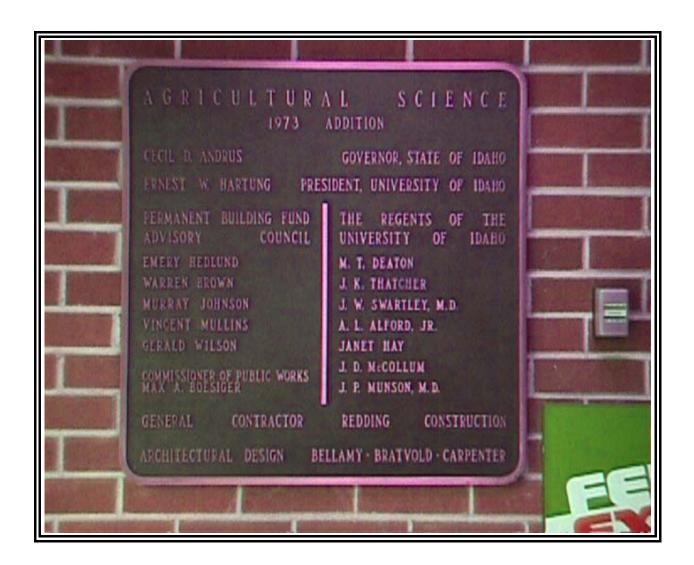
HARTUNG THEATRE



Located inside the entry vestibule.

Size: 18" W x 20" H

AGRICULTURAL SCIENCE - NW ADDITION



Located inside the vestibule between the doors at the west entrance.

Size: 27 1\2" W x 27 1\2" H

WILLIAM H. KIBBIE-ASUI ACTIVITY CENTER




Located on the south concourse.

Size:

S:\Facilities\CADD\IMAGES\Other Images\Dedication Plaques and Date Stones


RENFREW HALL



Located in the corridor adjacent to the main entrance.

Size: 16" W x 10 1/4" H


LIBRARY - 1993 Dedication



Located inside the entry vestibule between the doors.

Size: 30" W x 24" H

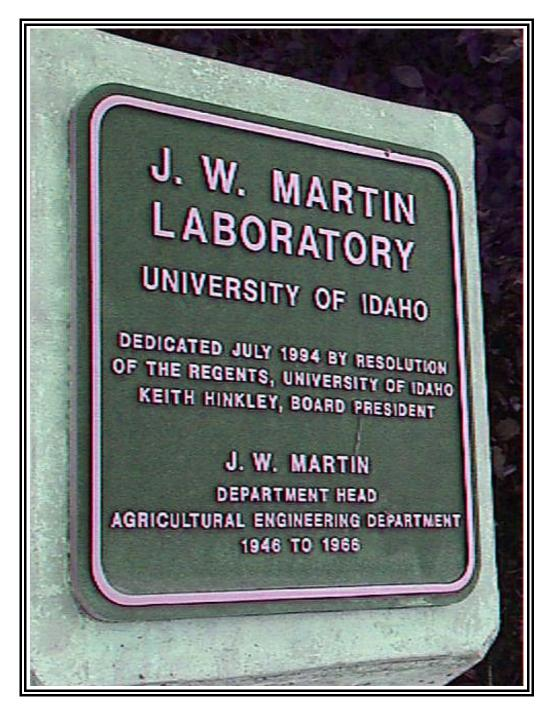
GIBB HALL (LIFE SCIENCES NORTH)



Located outside next to the main entrance.

Size: 221/2" W x 13" H

J. W. MARTIN LABORATORY




Located outside on concrete pedestal near the northeast entrance.

Size: 15" W x 15" H

h:\images\ded-plaq\ded-plaq.027


IDAHO COMMONS



Located in the main (southeast) entry vestibule.

Size: 18" W x 24" H


FACILITIES SERVICES CENTER



Located outside at the northeast entry main building.


Size: 14" W x 18" H

AGRICULTURAL BIOTECHNOLOGY LABORATORY



Located on a column in the first floor lounge area.

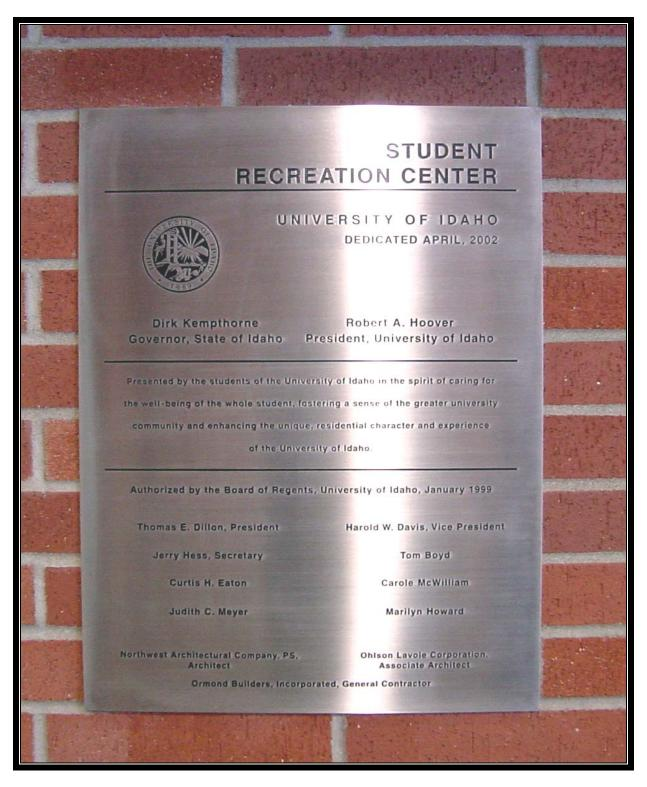
LIVING LEARNING CENTER



Located on the south wall of main lobby, just east of the information desk.

Size:

STUDENT RECREATION CENTER

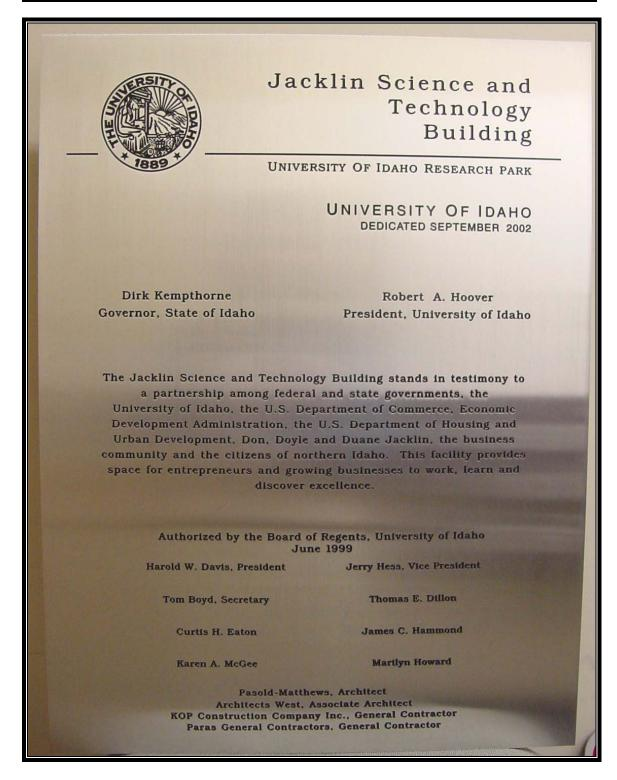


Located inside the main entry vestibule.

Size: 18" W x 24" H

S:\Facilities\CADD\IMAGES\Other Images\ded-plaq-2001\src-dp.doc

JACKLIN SCIENCE AND TECHNOLOGY BUILDING




Located on interior wall north of the main entry door.

J. A. ALBERTSONS BUILDING




Located inside the south entry vestibule, on the east wall.

VAC STRENGTH & CONDITIONING CENTER



Located on the west wall inside main entry, across from information desk.

TEACHING & LEARNING CENTER, COMMONS



Located in a niche on the lower floor, in the main cross-hallway.

STADIUM DRIVE EXTENSION



Located on northeastern masonry pier of North Bridge.

STADIUM DRIVE EXTENSION




Located on northeastern masonry pier of North Bridge.

HADDOCK PERFORMANCE HALL, LHSOM




Located on the south wall of main lobby, just west of the west set of entry doors.

Paradise Creek Ecosystem Restoration



Located on column of Stadium Drive entry gateway arch.

ASUI KIBBIE ACTIVITY CENTER



Located on the south concourse.

Size:

S:\Facilities\CADD\IMAGES\Other Images\Dedication Plaques and Date Stones

HELLO STEPS, ADMINISTRATION LAWN



Located on western wall, at bottom of steps.

Size: 14" x 18"


HELLO STEPS, ADMINISTRATION LAWN



Located on western wall, at bottom of steps.

Size: 14" x 18"

ASUI KIBBIE ACTIVITY CENTER



Located on the south concourse.

Size:

S:\Facilities\CADD\IMAGES\Other Images\Dedication Plaques and Date Stones

DAN O'BRIEN TRACK RESTORATION



Located at entry gate.

Size:

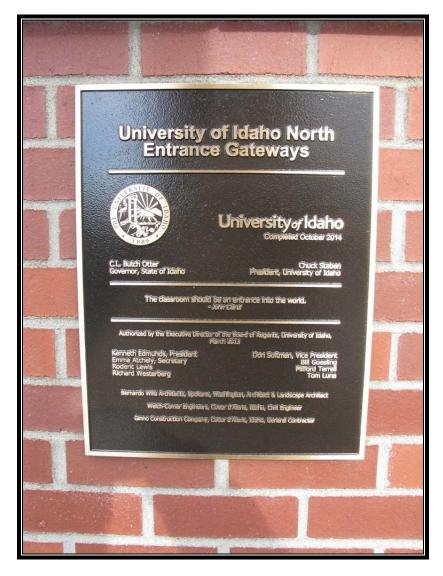
S:\Facilities\CADD\IMAGES\Other Images\Dedication Plaques and Date Stones

Agricultural Sciences Room 106



Located inside classroom 106 at the southwest corner of building.

North Campus Entrance Gateways



Located on column of Stadium Drive entry gateway arch.

Deakin Avenue Pedestrian Improvements



Located on brick pilaster.

Bruce M. Pitman Center



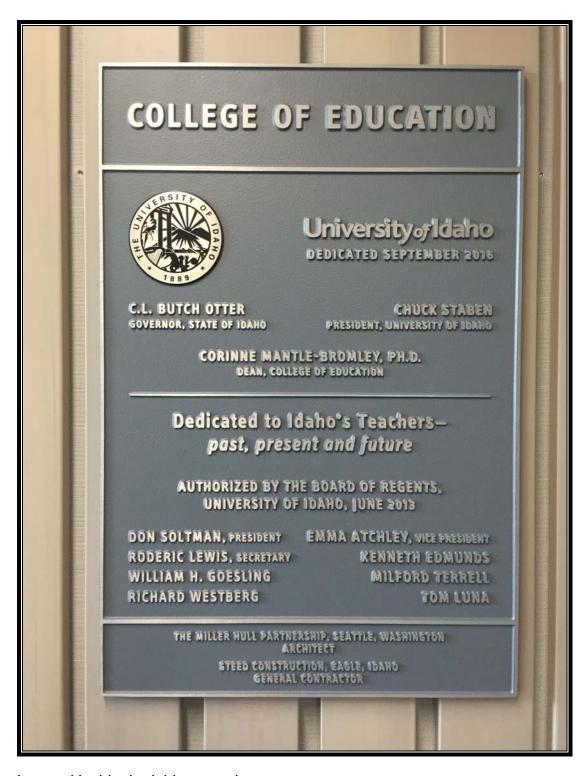
Located inside lobby at southeast entrance.

Sixth Street Pedestrian Improvements




Located on brick pilaster.

COLLEGE OF EDUCATION



Located inside the lobby near the east entrance.

Size: 14" W x 21" H



BUILDING DATE STONES

LIFE SCIENCES SOUTH








Located on tower above southwest entry.

Size: carved in stone on frieze

MEMORIAL GYM



Located above the north entry, just west of the main doors.

Size: ??

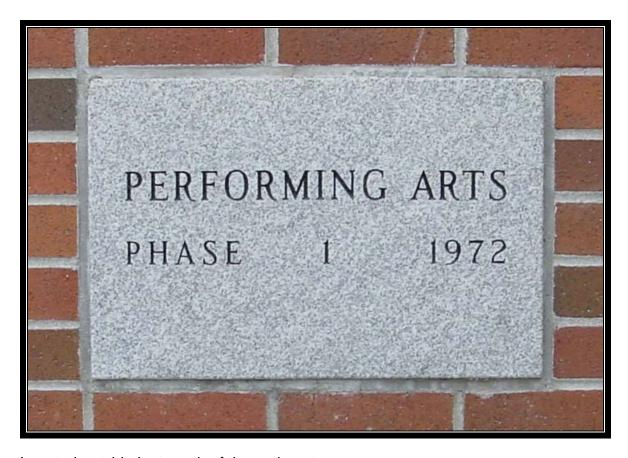
MEMORIAL GYM



Located near the main (northeast) entry.

Size: 21" W x 81/2" H

HARTUNG THEATRE



Located outside just south of the main entry

Size: 191/2" W x 13" H

IDAHO COMMONS



Located outside near the northeast entry

Size: 32" W x 19" H


FACILITIES SERVICES COMPLEX



Located outside to the north of the main (east) entry.

Size: cast in concrete 50" W x 81/2" H


AGRICULTURAL BIOTECHNOLOGY LABORATORY



Located outside on the east building facade.

Size: 24" W x 16" H

STUDENT RECREATION CENTER



Located outside on the west building façade, next to the main entry.

Size: 24" W x 16" H

J. A. ALBERTSONS BUILDING



Located at north plaza main entry.

Size:

 $S:\label{lem:constraint} S:\label{lem:constraint} S:\label{lem:constraint} ArchEngSvcs\label{lem:constraint} RAYP\label{lem:constraint} LRCDP\label{lem:constraint} at the constraint of the c$

LIVING LEARNING COMMUNITY



Located at west side main entry, column to the south.

LIVING LEARNING COMMUNITY



Located at each main entry, 8 bldgs, column to the left.

STADIUM DRIVE EXTENSION

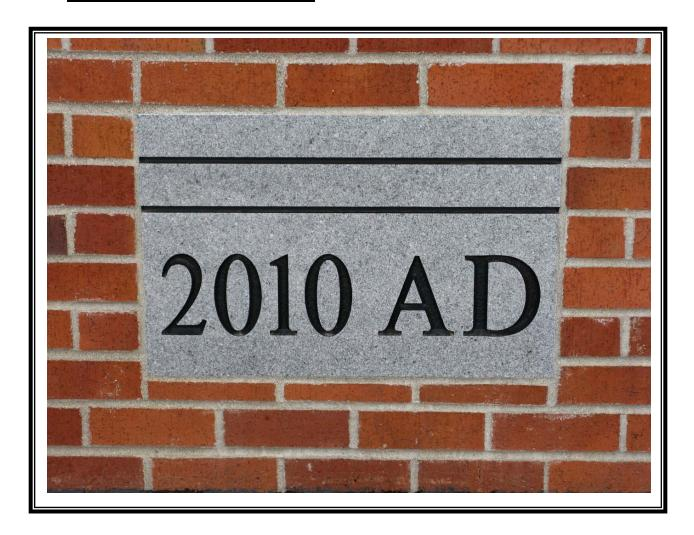


Located under northeastern masonry pier of South Bridge.

Size:

 $S:\label{lem:condition} S:\label{lem:condition} S:\label{lem:condition} ArchEngSvcs\label{lem:condition} RAYP\label{lem:condition} ArchEngSvcs\label{lem:condition} ArchEngSvcs\label{lem:condition} RAYP\label{lem:condition} ArchEngSvcs\label{lem:condition} ArchEngSvcs\label{lem:condition} RAYP\label{lem:condition} ArchEngSvcs\label{lem:condition} ArchEngSvcs\l$

SOUTH CAMPUS CHILLED WATER PRODUCTION PLANT



Located on north elevation.

Size:

S:\Facilities\ArchEngSvcs\RAYP\LRCDP\south campus chilled water porduction plant date stone.docx



